Data Sheet No. PD 10040C

International TOR Rectifier

PVAZ172N

Microelectronic Power IC HEXFET® Power MOSFET Photovoltaic Relay Single Pole, Normally Open 0-60V AC, 1.0A

General Description

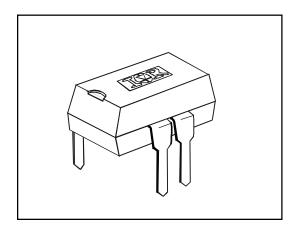
The PVAZ172N Photovoltaic Relay is a single-pole, normally open solid state relay that can replace electromechanical relays used for general purpose switching of DC and AC loads. It utilizes International Rectifier's HEXFET power MOSFETs as the output switches, driven by an integrated circuit photovoltaic generator of novel construction. The output switch is controlled by radiation from a GaAlAs light emitting diode (LED) which is optically isolated from the photovoltaic generator.

These units overcome the limitations of both electromechanical and reed relays by offering the solid-state advantages of high sensitivity, miniaturization, no contact bounce, long operational life, insensitivity to external magnetic fields, shock and vibration, and high reliability inherent with solid state technology. They are ideally suited for switching high currents or low level signals without distortion or injection of electrical noise. These relays are packaged in 8-pin, molded DIP packages and available with either through-hole or surfacemount ("gull-wing") leads, in plastic shipping tubes.

Features

- 500mΩ On-Resistance
- Bounce-Free Operation
- 1.0 Amp capacity
- 4,000 V_{RMS} I/O Isolation
- Solid-State Reliability
- UL recognized
- ESD Tolerance:

4000V Human Body Model 500V Machine Model



Applications

- Portable Electronics
- Programmable Logic Controllers
- Computers and Peripheral Devices
- Audio Equipment
- Power Supplies and Power Distribution
- Instrumentation

Part Identification

PVAZ172N through-hole

PVAZ172NS surface-mount (gull-wing)

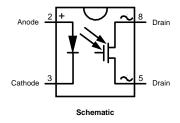
Electrical Specifications (-40°C \leq T_A \leq =+85°C unless otherwise specified)

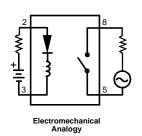
INPUT CHARACTERISTICS	Limits	Units
Min. Control Current (see figures 1 and 2)	10	mA
Max. Control Current for Off-State Resistance @ T _A =+25°C	0.4	mA
Control Current Range (Caution: Current limit input LED, see figure 6)	5.0 to 25	mA
Maximum Reverse Voltage	7.0	V

OUTPUT CHARACTERISTICS		
Operating Voltage Range	0 to 60	V(AC peak)
Maximum Load Current 40° C (see figures 1 and 2)	1.0	A (DC)
Maximum Pulsed Load Current @Ta=+25°C (100 ms @ 10% duty cycle)	2.4	A (AC peak)
Maximum Turn-On Time @Ta=+25°C (see figure 7)	2.0	ms
For 500mA, 50VDC Load, 10mA Control		
Maximum Turn-Off Time @TA=+25°C (see figure 7)	0.5	ms
For 500mA, 50VDC Load, 10mA Control		
Maximum On State Resistance @TA=+25°C(pulsed) (See figure 4)	500	mΩ
1.0A Load, 10mA Control		
Minimum Off State Resistance @T _A =+25°C @ 48 VDC (see figure 5)	108	Ohms
Minimum Off-State dv/dt	1000	V/μs
Output Capacitance (see figure 9)	150	pF @ 50 VDC

GENERAL CHARACTERISTICS		Limits	Units
Dielectric Strength, Input-Output		4000	$V_{(RMS)}$
Insulation Resistance, Input-Output , 90 V _{DC}		10 ¹² @T _A =+25°C - 50% RH	Ω
Capacitance, Input-Output		1.0	pF
Lead Temperature (1.6mm below seating plane) for 10 seconds		+260	°C
Ambient Temperature Range:	Operating	-40 to +85	°C
	Storage	-40 to +100	°C

Wiring Diagrams:





2 www.irf.com

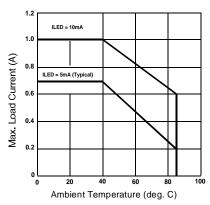


Figure 1. Current Derating Curves

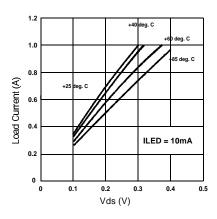


Figure 3. Typical On-Characteristics

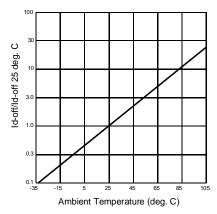


Figure 5. Typical Normalized Off-State Leakage www.irf.com

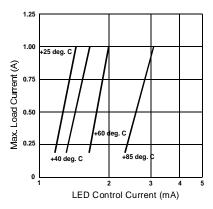


Figure 2. Typical Control Current Requirements

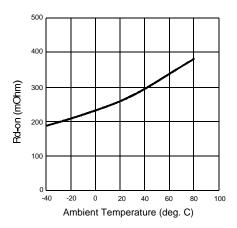


Figure 4. Typical On-Resistance

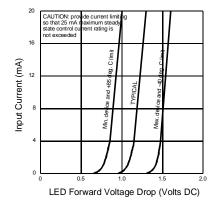
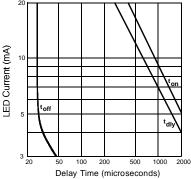


Figure 6. Input Characteristics (Current Controlled)



Delay Time (microseconds) Figure 7. Typical Delay Times

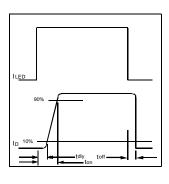


Figure 8. Delay Time Definitions

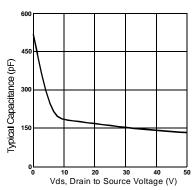
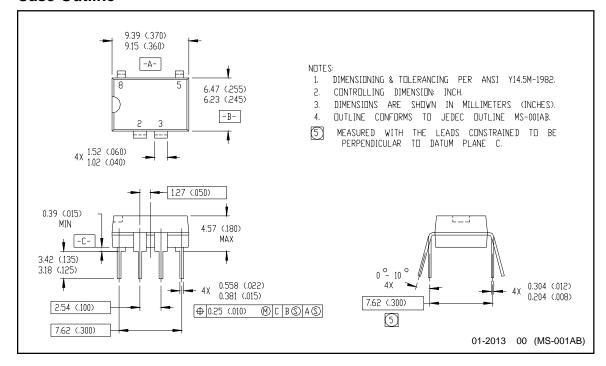


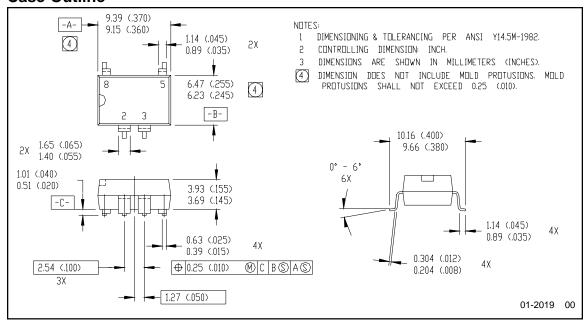
Figure 9. Typical Output Capacitance

Case Outline



4 www.irf.com

Case Outline



International Rectifier

IR WORLD HEADQUARTERS: 233 Kansas St., El Segundo, California 90245 Tel: (310) 252-7105 IR EUROPEAN REGIONAL CENTRE: 439/445 Godstone Rd., Whyteleafe, Surrey CR3 0BL, United Kingdom Tel: ++ 44 (0) 20 8645 8000

IR JAPAN: K&H Bldg., 2F, 30-4 Nishi-Ikebukuro 3-Chome, Toshima-Ku, Tokyo, Japan 171-0021 Tel: 8133 983 0086 IR HONG KONG: Unit 308, #F, New East Ocean Centre, No. 9 Science Museum Road, Tsimshatsui East, Kowloon Hong Kong Tel: (852) 2803-7380

Data and specifications subject to change without notice. 8/5/2000

www.irf.com 5